

International Journal of Innovative Research in Science, Engineering and Technology

(A High Impact Factor, Monthly, Peer Reviewed Journal)

Visit: <u>www.ijirset.com</u>
Vol. 8, Issue 3, March 2019

Sign Language Convert to Voice Based on AVR Microcontroller and Android Application

M.Sathya Priya M.E¹, C.Kowsalya², N.Meena³, S.Nithya⁴, S.Sangavi⁵

Assistant professor, Dept. of Electrical and Electronics Engineering, The Kavery Engineering College, Mecheri, Salem, Tamil Nadu, India¹

UG Student, Dept. of Electrical and Electronics Engineering, The Kavery Engineering College, Mecheri, Salem, Tamil Nadu, India²

UG Student, Dept. of Electrical and Electronics Engineering, The Kavery Engineering College, Mecheri, Salem, Tamil Nadu, India³

UG Student, Dept. of Electrical and Electronics Engineering, The Kavery Engineering College, Mecheri, Salem, Tamil Nadu, India⁴

UG Student, Dept. of Electrical and Electronics Engineering, The Kavery Engineering College, Mecheri, Salem, Tamil Nadu, India⁵

ABSTRACT: The advancement of technology has impacted all aspects of the human life. Sign language is the primary means of communication in the deaf and dump community. Dump people are specially trained to use this sign language. But normal people are not able to understand what the deaf and dump people are trying to say. This paper presents a language converter for the deaf and dump people. In the present world it is very difficult for the deaf and dump people to talk with the ordinary people unless and until ordinary people like us learn the sign language for the purpose of communication. The application provides deaf people a way of getting more closed to advanced technology by using speech to image translation. The implementation of project is choose language: it displays the language which the use needs to select such as Tamil, English and Telugu. After choosing the language have to click the translate button. It translate the particular actions into voice and the audio will be displayed as text message. The work presented in the paper mainly reduce the communication gap between the deaf and dump people and ordinary people and aims to facilitate the deaf and dump peoples lifestyle.

KEYWORDS: Microcontroller, Flex sensor, Bluetooth, Battery, and roid application and LCD display

I. INTRODUCTION

In our project android application is placed in front of the physically impaired person. The physically impaired person wearing colored rings in his fingers. When he makes the gestures of the alphabets, the glove with the help of flex sensor to capture the hand gesture movements and the analog signal passed through the microcontroller. Then the signal was converted into digital signal and the digital signal converted as voice signal. By combining hand shapes, hand movements, facial expression the output will be displayed. In this system flex sensor plays the major role. Flex sensors



International Journal of Innovative Research in Science, Engineering and Technology

(A High Impact Factor, Monthly, Peer Reviewed Journal)

Visit: <u>www.ijirset.com</u>
Vol. 8, Issue 3, March 2019

are attached to the glove using needle and thread. Flex sensors are the sensors whose resistivity varies with the person to person based on their hand movement.

In this paper,AVR microcontroller is used to take input from flex sensors and then this analog data is converted into digital form by using microcontroller. All the data from microcontroller is sent to android phone and we are getting the audio signal of sign language in the mobile phone. By this way physically impaired person will be able to go through the entire sentence that he wants to communicate. By using this system the physically impaired people would be beneficial as they can communicate with everyone freely which indeed would be great achievement for the mankind.

II. EXISTING SYSTEM

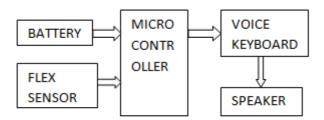


Figure 1:Block diagram

Now a days we communicate through two processes communication through cellular and face to face communication. only the person who knows the sign language can speak with them and normal hearing people cannot chat with them. Hence we need to know the sign language. People with hard of hearing could not make a clear conversation with people .In todays technology we can communicate face to face through an application called MIMIX. The MIMIX technology which can convert speech to sign conversion with a recorder.

The existing system are like as image processing and pattern recognition techniques and glove with flex sensor techniques. The physically impaired person would be wearing colored rings in his fingers. When he makes the gestures of the alphabets, the webcam will capture the exact positions of the rings and perform image processing using color recognition to determine the co-ordinates of the colors. In this projects they are used webcam, color rings and image processing techniques. Flex sensors are attached to the gloves of the dump and mute people.

III. DRAWBACKS

As the image processing and pattern recognition techniques projects they are used webcam, color rings and image processing techniques and the image recognition process take a lot of time.cost of the project is very high.Lightning problems are affected the results of the project.Microcontroller produces the some specific sentences only. So it is the major drawback. Then the flex sensor resistance varies for different kind of people. so all the time we are changed the embedded C programming based on the users. It is also one of the drawbacks.



International Journal of Innovative Research in Science, Engineering and Technology

(A High Impact Factor, Monthly, Peer Reviewed Journal)

Visit: <u>www.ijirset.com</u>
Vol. 8, Issue 3, March 2019

IV. PROPOSED SYSTEM

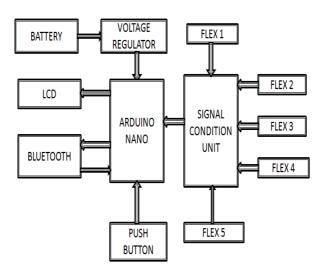


Figure 2:Block Diagram

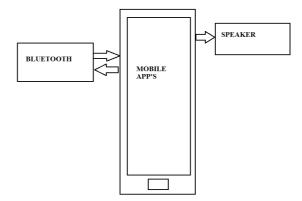


Figure 3:User Section

A block diagram is the total blue print of the proposed project. The total essence and functioning of the project is represented in a single pictorial representation. The block diagram consists of the following components:

- Flex sensor
- Microcontroller
- LCD display
- Bluetooth
- Switch
- Battery
- Voltage Regulator



2525

International Journal of Innovative Research in Science, Engineering and Technology

(A High Impact Factor, Monthly, Peer Reviewed Journal)

Visit: <u>www.ijirset.com</u>
Vol. 8, Issue 3, March 2019

A. FLEX SENSOR



Figure 4: Flex sensor

It reads only the analog signals.Maximum resistance:30 to 40 k ohms,proportional to the degree of flexing or bending.Nominal resistance:10 k ohms.Length of the flex sensor is 4.5" inches.It is used for the virtual reality data gloves,bio-metric purpose.

B. MICROCONTROLLER




Figure 5: Arduino Nano

It is arduino nano microcontroller in the family of AVR microcontroller. It gives the high accuracy, small in size. A0 to A7 acts as analog pins and also A0 to A4 is used for Flex sensor. D2 to D7 used for LCD display. D8 to D9 serial connectivity for bluetooth connection.

Copyright to IJIRSET DOI:10.15680/IJIRSET.2019.0803122



International Journal of Innovative Research in Science, Engineering and Technology

(A High Impact Factor, Monthly, Peer Reviewed Journal)

Visit: <u>www.ijirset.com</u>
Vol. 8, Issue 3, March 2019

C.LCD DISPLAY



Figure 6: LCD Display

A 16x2 LCD has two registers,namely command and data. The register select is used to switch from one register to other. It requires low amount of power supply. The 16x2 translates a display 16 characters per line in 2 such lines.

D.BLUETOOTH




Figure 7: Bluetooth Module

HC-05 module is an easy to use bluetooth serial port protocol.Low voltage energy consumption. Wireless signal transmitter.

It transfer the signal above 30 meters.



International Journal of Innovative Research in Science, Engineering and Technology

(A High Impact Factor, Monthly, Peer Reviewed Journal)

Visit: <u>www.ijirset.com</u>
Vol. 8, Issue 3, March 2019

E.BATTERY



Figure 8:Battery with Power supply board

9V battery is used in this system. A power supply board is used for power supply control in this system. This board consists of 4diodes, capacitor, Voltageregulator, LED and Resistor.

V. SIGN LANGUAGE PICTURE



Figure 9:Sign Symbols

Copyright to IJIRSET DOI:10.15680/IJIRSET.2019.0803122 2527



International Journal of Innovative Research in Science, Engineering and Technology

(A High Impact Factor, Monthly, Peer Reviewed Journal)

Visit: <u>www.ijirset.com</u>
Vol. 8, Issue 3, March 2019

VI. PROJECT OUTCOME



Figure 10: Kit Module

The proposed model will be consisting of combination of hardware and software. Hardware part will include flex sensor on each finger, microcontroller, power supply, android phone and Bluetooth module. Software part will include programming for android phone application. Hardware part will be consisting of flex sensors to take input from different gestures through gloves, microcontroller to convert input analog data to digital data and for further processing, power supply to provide voltage to specific units and finally Bluetooth module to send the data from controller to android mobile.

Here HC-05 bluetooth module will be used. Thus the flex sensor can be manually created and that can be attached to the intermediate of the fingers. So we are easy to fit the glove on all size of hand people and doesnot affect the bend based resistance values. It gives the accurate value in our projects. And we are used that the two gloves right hand glove and left hand glove. The right hand glove is used to analyse the alphabetic values in the hand gestures movement and the left hand glove is used to identify the sentence, words using the deaf and dump peoples. The digital data can be send through the android mobile based on the HC-05 bluetooth module. Thus the digital data value can be changed that the text based on the ASL sign language. So the ordinary people can be easily understand that the end users say. Finally easy to use our projects only ordinary people have in our android application.

VII. CONCLUSION

In this paper, the presented work on gesture recognition through the use of flex sensor. The hand moment of deaf and dump people will be recognized and it will get converted in form of message and voice that can be shared using android app between Bluetooth connected devices

The project aims to reduce difficulties in the communication between deaf and dump people and normal people. This system will improve deaf and dump persons lifestyle. The gloves of ease to wear and does not need any special training. So its user friendly and it can be easily used by all.

VIII. FUTURE SCOPE

The system can be extended to support more number of signs and different language modes. Different software development strategies and various programming techniques can be exploited to enhance system efficiency.

Copyright to IJIRSET DOI:10.15680/IJIRSET.2019.0803122 2528



International Journal of Innovative Research in Science, Engineering and Technology

(A High Impact Factor, Monthly, Peer Reviewed Journal)

Visit: <u>www.ijirset.com</u>
Vol. 8, Issue 3, March 2019

REFERENCES

- [1]Vinitha R,Theerthana A,Yasmin B-Design and development of hand gesture recognition system for speech impaired people. ||International journal of advanced research in Electronics and communication Engineering(IJARECE), Volume 5,Issue 4,April 2016
- [2] Hussana Johar R.B, Priyanka A, Revathi Amrut M S, Suchitha K, Sumana K J
- -Multiple sign language translation into voicelInternational Journal of Engineering and Innovative Technology (IJEIT), Volume 3, Issue 10, April 2014
- [3] Solanki Krunal M, —Indian Sign Languages using Flex Sensor Glove, International Journal of Engineering Trends and Technology (IJETT) Volume 4 Issue 6- June 2013 ISSN: 2231
- [4] Carlos Pesqueira Fiel, Cesar Cota Castro, Victor Velarde Arvizu, —Design of Translator Glove for Deaf-Mute Alphabet, 3rd International Conference on Electric and Electronics (EEIC 2013)
- [5] Jamal Haydar, Bayan Dalal, Shahed Hussainy, Lina El Khansa, Walid Fahs, —ASL Fingerspelling Translator Glovel, International Journal of Computer Science issues, Vol. 9, Issue 6, No 1, November 2012.
- [6] S.F. Ahmed, et al., "Electronic speaking glove for Speechless patients! In the IEEE Jaya, Conference on Sustainable Utilization and Development in Engineering and Technology, Petaling Malaysia, 2010, pp. 56-60
- [7] D. Xu (2006), —A neural network approach for hand gesture recognition in virtual reality driving training system of SPG,I presented at the 18th Int. Co nf. Pattern Recognition
- [8] S. Zhou, Z. Dong, \widetilde{W} . J. Li, and C.P. Kwong (2008), —Hand- written character Recognition using MEMS motion sensing technology, in Proc. IEEE/AS ME Int. Conf. Advanced Intelligent Mechatronics, pp.1418–1423
- [9] L. Bretzner and T. Lindeberg(1 998), —Relative from extended sequences of sparse point and line correspondences using the affine trifocal tensor, lin Proc.5th Eur. Conf. Computer Vision, Berlin, Germany, 1406, Lecture Notes in Computer Science, pp.141–157, Springer Verlag
- [10] J.K.Oh,S J. Cho, and W. C. Banget al. (2004), —Inertial sensor based recognition of 3-D Character gestures with an ensemble of classifiers, I presented at the 9th Int. Workshop on Frontiers in Handwriting Recognition
- [11] T. H. Speeter (1992),—Transformation human hand motion for tele manipulation, Presence, 1, pp. 63–79
- [12] Russell, stuart, and peter Norvig. Artificial Intelligence: A Modern Approch. Prentice Hall, Englewood Cliffs, NJ, 1995
- [13] Rabiner, L.R. —A Tutorial on Hidden Markov Models and Selected Application in Speech Recognition. Proceeding of the IEEE77 (2):267-296,1989
- [14]W. T. Freeman and C. D. Weissman (1995), —TV control by hand gestures, lpresented at the IEEE Int. Workshop on Automatic Face and Gesture Recognition, Zurich, Switzerland.
- [15] Arefin Shamsil and Thilakshan McMaster University—Motion Tracking Glove for Human-Machine Interaction: Grasp & Release |, 4-23-2010.

Copyright to IJIRSET DOI:10.15680/IJIRSET.2019.0803122 2529